CONffIDENCE: Contaminants in food and feed: Inexpensive detection for control of exposure

Development of an Electrochemical Immunosensor Based on Specific Antibodies Labelled with CdS Nanoparticles for In-Situ Paraguat Monitoring in Spiked Potato Samples

Enrique Valera^{1,2}, Raul Garcia-Febrero^{1,2}, M.I. Pividori³ Diana Kolberg⁴, Richard J Fussell⁵, Hans Mol⁶, M.-Pilar Marco^{1,2,} and Francisco Sanchez-Baeza^{1,2}

¹ Applied Molecular Receptors group (AMRg), IQAC-CSIC (www.iiqab.csic.es/amrg) and ² CIBER-BBN (www.ciber-bbn.es) Jordi Girona, 18-26 08034-Barcelona. 3 Unitat de Química Analítica, Grup de Sensors i Biosensors. Edifici C - Campus de la UAB 08193 Bellaterra (Cerdanyola del Vallès), Barcelona, Spain.⁴ Chemisches und Veterinäruntersuchungsamt Stuttgart, Schaflandstr. 3/2, D-70736 Fellbach, Germany.⁵ Food Environment Research Agency (FERA), Sand Hutton, York YO41 1LZ, UK. 6 RIKILT - Institute of Food Safety, Bornsesteeg, 45, NL 6708 PD Wageningen.

Introduction


In this work, a new coulombimetric immunosensor to detect residual amounts of paraquat (PQ) in a complex matrix, such as potatoes, is presented. The immunosensor is based on graphite composite electrodes (GECs), immunoreagents specifically developed to detect paraquat, magnetic µ-particles, and CdS nanoparticles labelled to the specific antibodies. In this approach, CdS nanoparticles will be used as specific non-interfering labels and selective amplifiers. By means of the well-known anodic stripping techniques, CdS nanoparticles are read, and the amounts of its metal ions are expressed as a signal of current or charge

Due to the high sensitivity of the immunosensor, the results obtained showed that after the extraction and dilution of the matrix, PQ can be determined in potato samples achieving limits of detection below 0.001 mg Kg⁻¹, and therefore, far below the MRL required by EC for paraquat (0.02 mg Kg⁻¹). Hence, the results obtained open the door to commercial sensors of simple manipulation, transportable and economics.

Coulombimetric PQ detection system

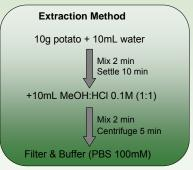
1. Graphite-epoxy composite (GEC) electrode

- * The electrode paste is obtained by mixing graphite powder and epoxy resin.
- « GEC electrode is used as working electrode.



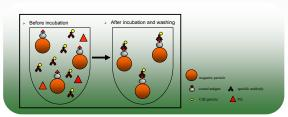
2. Blank potato samples extraction method

* Blank potato samples were supplied by The Food and Environment Research Agency (FERA), York, UK. The extract protocol supplied by Chemisches und was Veterinäruntersuchungsamt (CVUA), Stuttgart, Germany. The protocol is as follow:



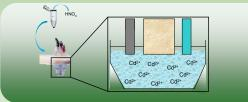
3. Immunochemical competitive assay

- * The pesticide present in the sample and a specific antigen coated on the surface of MPs compete for a limited amount of antibodies labelled with the CdS nanoparticles.
- * After the incubation and washing, an amount of the specifics antibodies are bounded on the coated antigens. The others antibodies, captured by the analyte, are evacuated of the sensor.

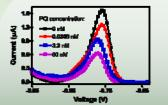


4. Electrochemical measurements

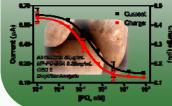
- After incubation, the magnetic particles could be magnetically separated from the assay solution.
- Then, HNO₃ is used in order to release to Cd2⁺ ions from the CdS particles
- Afterwards, these ions are transferred to the electrochemical cell.



5. Paraguat detection.



- The amplitude of the current peak is inversely related to the PQ concentration. The current peak clearly appears to
- the Cd²⁺ oxidation voltage. The current value (μ A) is obtained from the amplitude of the peak, while means the charge value (μC) is obtained from the area under the curve



	Features of the paraquat assays	Potato sample extract (1%)	
		Current	Charge
	Slope	-0.8785	-0.9175
	IC ₅₀ , nM	0.2877±0.21	0.1528±0.15
	LOD, nM	0.025	0.015
	LOD ^c , mg Kg ⁻¹	0.7x10 ⁻³	0.4x10 ⁻³
	R ²	0.94	0.96
	 LOD taking into account the PQ molecular weigh, the dilution of the sample performed, the amount of potato used, and the final volume of the extract. 		

knowle

ements

Conclusions

- An electrochemical immunosensor for the quantification of paraquat residues in potato samples has been developed.
- This immunosensor, which is based on specific antibodies labelled with CdS nanoparticles, has already shown high sensibility to PQ residues, detecting this pesticide in concentrations far below the MRL required by EC.
- . The sensor presented offers the possibility of detecting paraquat in sub-ppb concentrations, but using simple and inexpensive SWV measurements, that open the door to commercial sensors of very easy use, transportable and cost effective.

rt from the Sp

The research leading to these results has received funding from the European Community's Seventh Framework Programme (FP7/2007-2013) under grant agreement n° 211326.