

Delivering safer food: rapid, cost efficient testing for chemical contaminants in the food chain

Dr Sara Stead

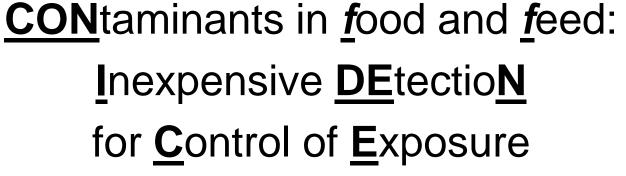
Food and Environment Research Agency United Kingdom sara.stead@fera.gsi.gov.uk



The Food and Environment Research Agency



EU Funded Research Project "CON*ff*IDENCE"



www.conffidence.eu



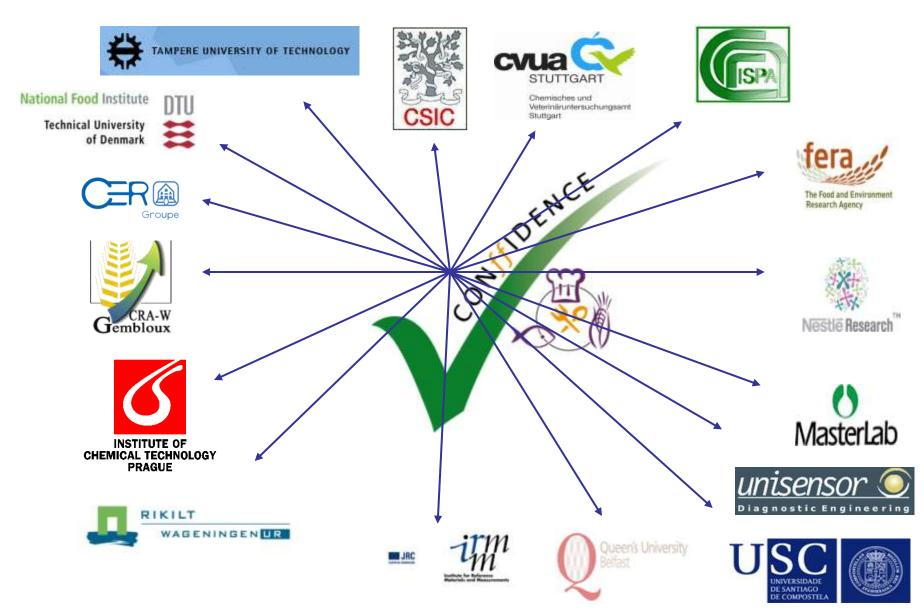
CONffIDENCE Passport



UNITED KINGDOM OF

GREAT BRITAIN

CONffIDENCE: Project Consortium





CON*ff*IDENCE The Objectives...



Development and validation of new simplified inexpensive detection methods for chemical contaminants from farm to fork

Improved exposure assessment through monitoring of selected contaminants

Dissemination and training of new **detection methods** to stakeholders to advance technology exploitation



Why CONffIDENCE?

- To assure chemical safety and quality in the European food supply
- Support of EC policies and competitiveness of food and feed industries
- To improve multi-detection "multiplex capability, *e.g.* for antibiotic residues
- To improve inexpensive screening possibilities e.g. for metal speciation
- To contribute to the generation of data for exposure assessment









Why CONffIDENCE(2)?

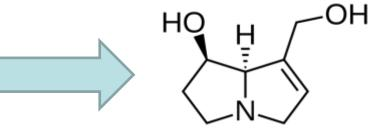
To speed-up analysis for factory approval of lots



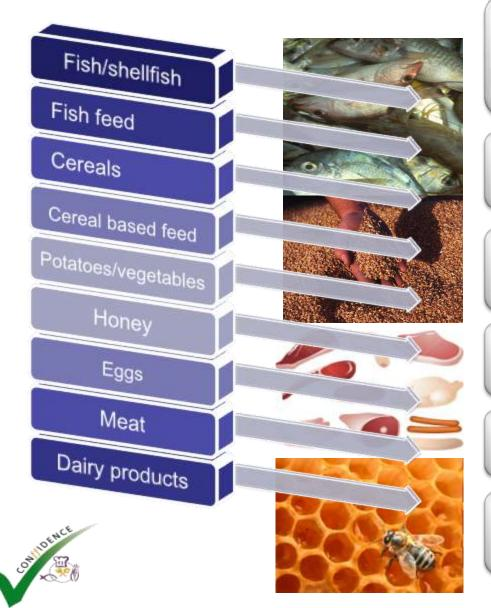
- To contribute to the assessment of risks of emerging contaminants
 - Plant toxins, e.g. Senecio jacobaea containing pyrrolizidine alkaloids







CONffIDENCE: The Targets



Persistent Organic Pollutants

(dioxin-like PCBs, brominated flame retardants, polycyclic aromatic hydrocarbons and perfluorinated compounds)

Pesticides

(paraquat, diquat and dithiocabamates)

Veterinary drugs

(antibiotics and coccidiostats)

Heavy metals speciation

(inorganic arsenic, methyl mercury)

Biotoxins

(alkaloids and marine toxins)

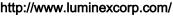
Mycotoxins

CONffIDENCE: The Technologies

A selection of the most recent and advanced technologies are being applied

- Multiplex flow cytometry
- Multiplex Surface Plasmon Resonance (SPR) biosensor
- Magneto-immunosensor
- Near Infrared (NIR) imaging methods
- Cytosensor
- Simplified mass spectrometric (MS) methods
- Automated contaminant profiling in MS data
- Multi-component dipstick assays









CON*ff*IDENCE: Multi-sensor dipstick for honey









Thank You for your attention

Further information www.conffidence.eu

